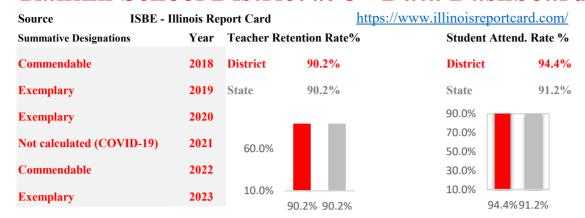
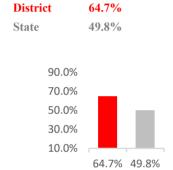
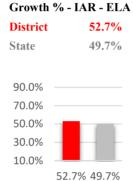
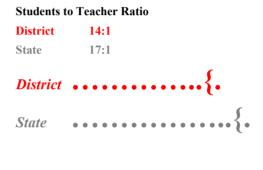
Rankin School District #98 - Data Dashboard





Growth % - IAR - Math





Illinois Science Assessment

District - Students Prof.

State - Students Prof.

90.0%

70.0%

50.0%

30.0%

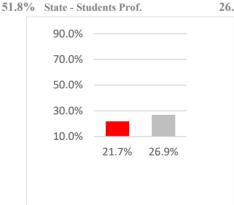
10.0%

45.0% 51.8%



IAR - Math Proficiency

45.0% District - Students Prof.



IAR - ELA Proficiency

49.7%

34.6%

21.7% District - Students Prof.

26.9% State - Students Prof.

